# MANOVIEW EQUINE ENDOSCOPY



## ManoView 1500 and 3500

### ) Innovative design


No need for a processor, a light source or a special monitor Light weight

No bulky equipment to carry, just a 1 kg endoscope to handle! Quick and easy to use

Real time visualization on phone and tablet

#### All in one Endoscope, Mano View has its own light source and processor integrated!

- High quality resolution and super-bright LED
- Very robust endoscopes: no fibers to break
- Complete insertion tube:
  - High resolution camera receiver
  - LED lighting
  - Operating channel
  - Irrigation channel to clean the lens
  - · Air-water channel to irrigate or insufflate
- Easy video recording
- Easy rinsing of the endoscope lens using a syringe
- Air-water and suction pump (option) delivered in a carrying case
- Self-regulating pump pressure from 0 to 4 bars





Option:	Air/water portable pump
Compressor	Mono-cylinder piston
Pressure	Self-regulating from 0 to 4 bars
Power supply	220 Volts
Flow	23-25 I/min.
Flask	0.9   / flask
Weight	3.4 kg



Visualization and recording of images and videos WIRELESS on
smartphone and tablet.

1			
	ManoView 3500		ManoView 1500
Length	3 500 mm		1500 mm
External diameter	12.6 mm		8.7 mm
Operating channel diameter	2.8 mm		2 mm
Light source	2 white LEDs		1 white LED
Light source power supply	USB o	connectio	n
Weight		1.0 kg	
Weight including carrying case		3.6 kg	

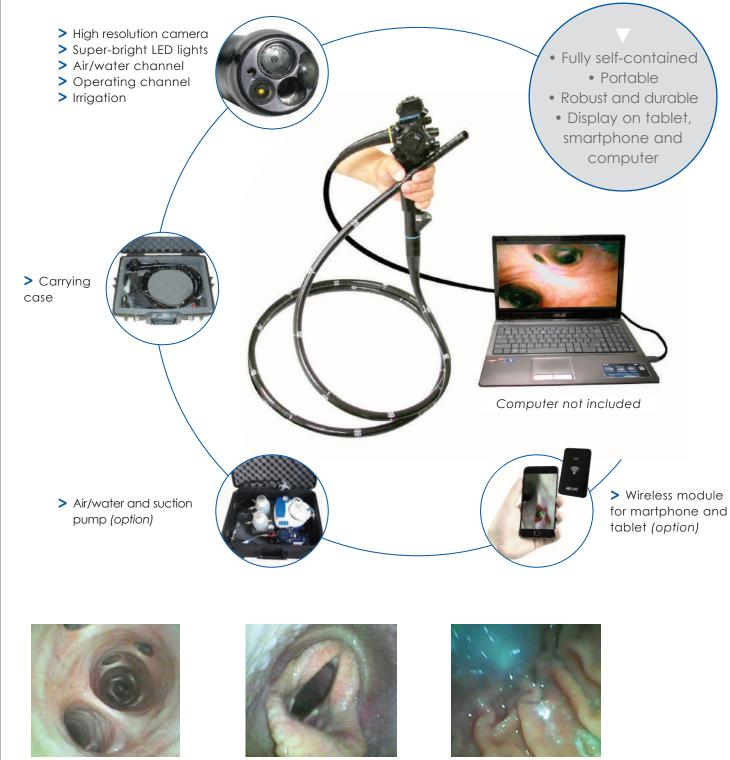
Endoscopes of different lengths and diameters available on request Accessories supplied as an option – Detailed informations on +33 (0)2 96 85 86 76

#### Video transmission mode

Wireless module	iPhone and iPad
Via USB (with adapter) or wireless module	Android Smartphone or tablet
Via USB cable	PC or MAC

## Equine Endoscopes

### THE ALL IN ONE solution designed for equine practice!



Equine airway

Equine airway






## Equine larygoscopes

### Mano View Dynamic Exam

Examining the upper respiratory tract during exercise helps the diagnosis of respiratory problems. The Endoscope cable is placed into the horse's nasal cavity with the camera tip positioned above the larynx. This placement gives an excellent view of the epiglottis and larynx, both, at rest and during workouts.

- Lightweight, harness-mounted system
- Rider independent system
- Results in as little as 30 Minutes
- High definition-wide angle sensor
- Record Audio & Video to SD Card
- Articulating tip
- Utilize during normal workouts with standard training equipment



"I have used a few different makes of Dynamic Respiratory Scopes and have found the Mano View Dynamic Exam to be a dream to use compared to other makes. No wires, no cables, no backpacks, no hassles. The articulation makes scope positioning much easier and more accurate. The scope stays in place well and my strike rate of diagnostic images has gone up markedly." Dr. Tom Russell, Victorian Equine Group, White Hills, VIC, Australia

#### 🗘 Mano View Fast Exam

With its phone holder, the Mano View fast exam endoscope enables rapid examination of the larynx. Great for race track work and sales

- 'Plug and Play' Simplicity
- Control Body Holds Cell Phone
- One-Handed Operation
- High Resolution & Super Bright LED's
- Wired or Wireless Functionality:
  Android Devices with USB Cable or wireless iPhone with Wireless Transmitter
- No working channel

	ManoView Dynamic	ManoView Fast
Insertion tube diameter	11.5 mm	8.7 mm
Endoscope cable length	1060 mm	1000 mm
Light source	High intensity white LED's	
Video screen	3.5'' high resolution	depending on phone
Connections	Mini-USB, Video out	Wireless ou wired





15, rue du Noroit 22100 Taden - France Tél. +33 (0)2 96 85 86 76 welcome@manomedical.com

www.manomedical.com